Month in Review

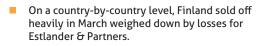
Nordic hedge funds had a negative month in March with the NHX Composite losing 0.2%, year-to-date the index is up 1.3%.

March was particularly difficult for Managed Futures strategies as markets quickly turned risk adverse during the first half of the month, leading to losses for most CTAs as they held a pro-risk stance going into the month.

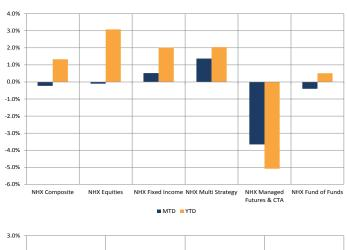
Losses for Managed Futures strategies were partly offset by gains in fixed income and multi-strategy funds,

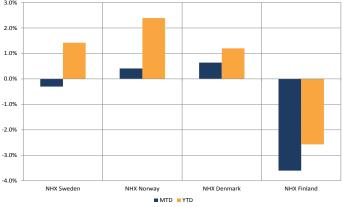
Sub-Strategy & Country-by-Country Performance

- The NHX Composite lost 0.2% in March weighed down by Managed Futures (-3.7%) and Fund of Funds (-0.4%).
- NHX Equities is the best performing strategy on the year (+3.1%) followed by Multi Strategy and Fixed Income (+2.0%). Managed Futures is the worst performer down 5.1%.



The Fixed Income heavy NHX Denmark had a solid month.





NHX Composite Historical Monthly Returns

	Jan	Feb	Mar	Apr	May	Jun	Jul	Aug	Sep	Oct	Nov	Dec	YTD
2014	0.1%	1.5%	-0.2%										1.3%
2013	1.9%	0.4%	0.1%	0.6%	0.7%	-1.1%	0.6%	-0.4%	1.1%	1.2%	1.1%	0.9%	7.6%
2012	1.7%	1.3%	0.0%	-0.2%	-0.5%	-1.4%	2.0%	0.4%	0.1%	-0.4%	0.3%	1.0%	4.4%
2011	-0.4%	0.3%	0.4%	1.3%	-0.9%	-1.3%	-0.1%	-1.8%	-1.2%	0.3%	-0.3%	0.3%	-3.5%
2010	0.4%	-0.1%	1.5%	0.8%	-1.8%	-0.7%	0.6%	0.1%	1.4%	0.8%	0.0%	3.1%	6.2%
2009	0.8%	0.1%	1.5%	3.2%	2.3%	0.3%	1.4%	1.3%	1.5%	0.2%	0.5%	1.0%	15.0%
2008	-1.2%	1.3%	-0.9%	0.1%	1.2%	-1.8%	-1.2%	-0.2%	-4.5%	-3.5%	-0.6%	-0.3%	-11.1%
2007	0.7%	0.0%	0.9%	1.4%	1.1%	0.2%	-0.4%	-1.8%	1.0%	1.3%	-1.6%	0.2%	2.8%
2006	1.5%	0.6%	1.7%	1.1%	-1.5%	-0.3%	-0.1%	0.6%	0.2%	0.7%	1.4%	1.8%	7.9%
2005	0.3%	1.2%	-0.1%	-0.1%	1.2%	1.9%	1.4%	0.7%	1.5%	-1.7%	1.6%	1.8%	10.1%



Top Performing Managers - March 2014

	MTD	YTD	2013	Annual. Ret.	St. Dev.	Sharpe
Nordea Alpha 15 Fund	6.22%	-1.54%	-2.05%	1.83%	13.90%	0.20
DNB ECO Absolute Return	4.50%	15.40%	-14.47%	4.77%	15.93%	0.37
IPM Systematic Currency Fund	4.15%	5.98%	3.81%	4.27%	9.30%	0.50
IPM Systematic Macro Fund	4.10%	9.05%	0.33%	9.70%	10.95%	0.90
Graal Kvanthedge	3.90%	8.92%	2.66%	8.33%	11.94%	0.73

Top Performing Managers - Year To Date 2014

	MTD	YTD	2013	Annual. Ret.	St. Dev.	Sharpe
Grand Haven Capital Fund	0.89%	21.69%	108.20%	11.86%	31.24%	0.52
Grand Haven Capital Neutral Fund	1.96%	15.86%	75.94%	11.65%	21.66%	0.62
DNB ECO Absolute Return	4.50%	15.40%	-14.47%	4.77%	15.93%	0.37
PriorNilsson Idea	2.37%	11.22%	16.59%	8.19%	20.02%	0.50
Catella Nordic Long Short	0.87%	9.95%	-1.84%	4.38%	5.94%	0.75

Northern Trust

MAGNUSSON

Nominations

2013 Nordic Hedge Award

supported by:

Deutsche Asset & Wealth Management

Nordic Hedge Award

2013

NORDIO HEDG

Final Event: May 7th 2014, Stockholm Sweden

Hedge Fund <u>Services</u>

www.hedgeaward.com

Swedish House of Finance friancial Research



NHX Equity - Top Performing Managers - March 2014

	MTD	YTD	2013	Annual. Ret.	St. Dev.	Sharpe
DNB ECO Absolute Return	4.50%	15.40%	-14.47%	4.77%	15.93%	0.37
Taiga Fund	3.58%	6.61%	17.64%	17.31%	10.89%	1.53
Sector Zen Fund	2.79%	-1.93%	28.79%	10.73%	15.37%	0.74
PriorNilsson Idea	2.37%	11.22%	16.59%	8.19%	20.02%	0.50
Danske Invest European Equities	2.34%	8.50%	9.36%	7.69%	11.15%	0.72

NHX Fixed Income - Top Performing Managers - March 2014

	MTD	YTD	2013	Annual. Ret.	St. Dev.	Sharpe
Asgard Fixed Income Fund	1.95%	3.81%	16.02%	14.69%	6.69%	2.09
Nykredit MIRA Hedge Fund	1.55%	6.12%	23.84%	12.93%	7.03%	1.77
Observatory Credit Markets Fund	1.43%	3.70%	7.25%	12.48%	6.52%	1.84
Midgard Fixed Income Fund	1.29%	2.22%	13.93%	21.04%	6.31%	3.08
Danske Invest Hedge Fixed Income	1.03%	4.10%	18.83%	14.06%	9.51%	1.44

NHX Multi Strategy - Top Performing Managers - March 2014

	MTD	YTD	2013	Annual. Ret.	St. Dev.	Sharpe
Nordea Alpha 15 Fund	6.22%	-1.54%	-2.05%	1.83%	13.90%	0.20
IPM Systematic Currency	4.15%	5.98%	3.81%	4.27%	9.30%	0.50
IPM Systematic Macro Fund	4.10%	9.05%	0.33%	9.70%	10.95%	0.90
Graal Kvanthedge	3.90%	8.92%	2.66%	8.33%	11.94%	0.73
Norwatt Nordic Power Fund	3.87%	3.77%	-14.36%	0.07%	21.39%	0.10

NHX Managed Futures & CTA - Top Performing Managers - March 2014

	MTD	YTD	2013	Annual. Ret.	St. Dev.	Sharpe
SEB Asset Selection	-0.05%	-0.36%	3.74%	4.67%	8.25%	0.59
Fourth Moment Macro	-0.50%	-4.16%	8.10%	5.79%	7.30%	0.81
Warren Short Term Trading	-0.90%	-1.20%	11.04%	17.47%	4.82%	3.39
Estlander & Partners Global Markets	-2.27%	-2.89%	-5.12%	6.41%	12.12%	0.57
Romanesco Persistence Program	-2.28%	0.79%	3.33%	12.71%	12.97%	0.99

NHX Fund of Funds - Top Performing Managers - March 2014

	MTD	YTD	2013	Annual. Ret.	St. Dev.	Sharpe
Sector Polaris Fund	1.15%	1.50%	10.54%	5.14%	5.91%	0.88
Graal Total	0.70%	1.58%	4.20%	6.12%	4.97%	1.22
Ekvator Trygghet	0.30%	0.74%	2.83%	3.48%	3.35%	1.04
OPM Vega	0.09%	0.76%	2.03%	2.97%	3.50%	0.86
Ekvator Absolut	-0.05%	1.61%	3.93%	2.15%	8.14%	0.30

HEDGENORDIC NHX Performance Review - March 2014

GENERAL TERMS AND CONDITIONS

These are the terms and conditions which govern the use of "NHX Performance Review", a report edited and distributed by electronical means and owned, operated and provided by Nordic Business Media AB (the "Editor"), Corporate Number: 556838-6170, BOX 7285, SE-103 89 Stockholm, Sweden.

DISCLAIMERS AND LIMITATIONS OF LIABILITY

1. The Content may include inaccuracies or typographical errors. Despite taking care with regard to procurement and provision, the Editor shall not accept any liability for the correctness, completeness, or accuracy of the fund-related and economic information, share prices, indices, prices, messages, general market data, and other content of "NHX Performance Review" ("Content"). The Content is provided "as is" and the Editor does not accept any warranty for the Content.

2. The Content provided in "NHX Performance Review" may in some cases contain elements of advertising. The editor may have received some compensation for the articles. The Editor is not in any way liable for any inaccuracies or errors. The Content can in no way be seen as any investment advice or any other kind of recommendation.

 Any and all information provided in "NHX Performance Review" is aimed for professional, sophisticated industry participants only and does not represent advice on investment or any other form of recommendation.

4. The Content that is provided and displayed is intended exclusively to inform any reader and does not represent advice on investment or any other form of recommendation.

5. The Editor is not liable for any damage, losses, or consequential damage that may arise from the use of the Content. This includes any loss in earnings (regardless of whether direct or indirect), reductions in goodwill or damage to corporate.

6. Whenever this Content contains advertisements including trademarks and logos, solely the mandator of such advertisements and not the Editor will be liable for this advertisements. The Editor refuses any kind of legal responsibility for such kind of Content.

YOUR USE OF CONTENT AND TRADE MARKS

 All rights in and to the Content belong to the Editor and are protected by copyright, trademarks, and/or other intellectual property rights. The Editor may license third parties to use the Content at our sole discretion. 2. The reader may use the Content solely for his own personal use and benefit and not for resale or other transfer or disposition to any other person or entity. Any sale of Contents is expressly forbidden, unless with the prior, explicit consent of the Editor in writing.

3. Any duplication, transmission, distribution, data transfer, reproduction and publication is only permitted by

i. expressly mentioning Nordic Business Media AB as the sole copyright-holder of the Content and by

ii. referring to the Website www.hedgenordic.com as the source of the information.provided that such duplication, transmission, distribution, data transfer, reproduction or publication does not modify or alter the relevant Content.

4. Subject to the limitations in Clause 2 and 3 above, the reader may retrieve and display Content on a computer screen, print individual pages on paper and store such pages in electronic form on disc.

5. If it is brought to the Editor's attention that the reader has sold, published, distributed, re-transmitted or otherwise provided access to Content to anyone against this general terms and conditions without the Editor's express prior written permission, the Editor will invoice the reader for copyright abuse damages per article/data unless the reader can show that he has not infringed any copyright, which will be payable immediately on receipt of the invoice. Such payment shall be without prejudice to any other rights and remedies which the Editor may have under these Terms or applicable laws.

MISCELLANEOUS

1. These conditions do not impair the statutory rights granted to the readers of the Content at all times as a consumer in the respective country of the reader and that cannot be altered or modified on a contractual basis.

2. All legal relations of the parties shall be subject to Swedish law, under the exclusion of the UN Convention of Contracts for the international sale of goods and the rules of conflicts of laws of international private law. Stockholm is hereby agreed as the place of performance and the exclusive court of jurisdiction, insofar as there is no compulsory court of jurisdiction.

3. Insofar as any individual provisions of these General Terms and Conditions contradict mandatory, statutory regulations or are invalid, the remaining provisions shall remain valid. Such provisions shall be replaced by valid and enforceable provisions that achieve the intended purpose as closely as possible. This shall also apply in the event of any loopholes.